

Government Gazette Staatskoerant

REPUBLIC OF SOUTH AFRICA REPUBLIEK VAN SUID-AFRIKA

Regulation Gazette

No. 10453

Regulasiekoerant

Vol. 600

Pretoria, 24 June 2015

No. 38904

N.B. The Government Printing Works will not be held responsible for the quality of "Hard Copies" or "Electronic Files" submitted for publication purposes



.977168258400



AIDS HELPLINE: 0800-0123-22 Prevention is the cure

DISCLAIMER:

Government Printing Works reserves the right to apply the 25% discount to all Legal and Liquor notices that comply with the business rules for notice submissions for publication in gazettes.

National, Provincial, Road Carrier Permits and Tender notices will pay the price as published in the Government Gazettes.

For any information, please contact the eGazette Contact Centre on 012-748 6200 or email *info.egazette@gpw.gov.za*

CONTENTS

No.

Page Gazette No. No.

GOVERNMENT NOTICE

Labour, Department of

Government Notice

GOVERNMENT NOTICE

DEPARTMENT OF LABOUR

No. R. 539 24 June 2015

INCORPORATION OF HEALTH AND SAFETY STANDARD IN TERMS OF SECTION 44(1) OF OCCUPATIONAL HEALTH AND SAFETY ACT, 1993 DRIVEN MACHINERY REGULATIONS 18(11)

I Tibor Szana, appointed as Chief Inspector in terms of section 27(1) of the Occupational Health and Safety Act 1993, acting in terms of the powers vested in me by regulation 18(11) of the Driven Machinery Regulation published under Government Notice R.295 of 26 February 1988, after consultation with the Advisory Council for Occupational Health And Safety hereby give notice that as from the date of this notice, all applications for approval from a person or organization who provides training to operators of lifting machines listed in the National Code of Practice for the training providers will henceforth only be entertained if it is accompanied by a valid certificate issued by Transport Seta established in terms of the Skills Development Act, No 37 of 2008 which has been authorized by Chief Inspector, to carry out such accreditations.

T Szana Chief Inspector

NATIONAL CODE OF PRACTICE

FOR THE TRAINING PROVIDERS OF LIFTING MACHINE OPERATORS

FOREWORD

This Code of Practice is to provide clarity and direction to all stakeholders directly or indirectly related to the accreditation and provision of training to lifting machine/equipment operators in South Africa.

This document incorporates the experience acquired by the Department of Labour, the relevant stakeholders of the industry since 1992.

This Code of Practice provides direction regarding the foundation for training of all lifting machine/equipment operators with the objective of ensuring standardised training, and safety standards that will impact directly on reducing the risk of injury/death to employees/persons or damage to plant and equipment, inherent in all driven machinery operations and especially when loads are lifted or transported.

Your provincial office of the Department of Labour is available to assist in clarifying any difficulties in understanding the application of the legislation or if there are any queries regarding the accreditation contact TETA ETQA.

CONTENTS

SCOPE	5
DEFINITIONS	6-7
DUTIES OF AUTHORISED BODIES	8
DUTIES OF ACCREDITED TRAINING PROVIDERS	8
FIELD OF ACTIVITY	
TRAINING SYSTEM DOCUMENTATION	10
RECORDS AND RETENTION	10
TRAINING COURSE DURATION	10
OPERATORS WITH PREVIOUS CERTIFICATION	10
ENTRANCE QUALIFICATION CONDITIONS	11
ACCREDITATION REQUIREMENTS FOR PERSONNEL	
CERTIFICATION	13
APPENDIX 1 LIFTING MACHINE CERTIFICATION CODES	14
APPENDIX 2: GENERAL EXPLANATORY NOTES	
APPENDIX 3: EXAMPLE OF A PRACTICAL ASSESSMENT MARK SHEET	20
APPENDIX 4: MANAGERIAL RESPONSIBILITY	22
APPENDIX 5: ACCREDITED TRAINING PROVIDERS FACILITIES RETURN	24
APPENDIX 6: ILLUSTRATIONS OF LIFTING MACHINE CODES	25
ATTACHMENTS: LIFT TRUCKS	34
ATTACHMENTS AND SPECIAL OPERATIONS (CRANES)	36

SCOPE

This Code of Practice is to provide clarity and direction to all stakeholders directly or indirectly related to the accreditation and provision of training to lifting machine/equipment operators in South Africa.

The code of practice is set in line with the ETQA accreditation criteria and guidelines.

The Code of Practice requires that all lifting machine/equipment Operators are trained regardless of the capacity of the lifting machine / equipment by accredited training providers.

Further, the code of practice covers the criteria and guidelines for lifting machine/ equipment operators, assessors, moderators and providers. Also including the criteria for approving learning/training programmes, facilities and equipment to train an operator to the required level of competence for a specific type of lifting machine/equipment.

Where other Occupational Health and Safety legislation is applicable these must be applied.

The Authorised Body shall be consulted by SAQA prior to approval and registration of unit standards for operators of lifting machines/equipment.

2. **DEFINITIONS**

For purposes of The Code of Practice the following definitions shall apply: -

Accredited training provider

Means a body, which delivers learning/training programmes, which culminate in specified National Qualifications Framework standards or qualifications, and manages the assessment thereof, accredited by an authorised body and approved by the Chief Inspector in terms of the Driven Machinery Regulations.

Assessment

Means the process of collecting evidence of learner's work to measure and make judgements about the achievements or non-achievements of specified National Qualifications framework standards.

Audit

Means the process undertaken to measure the quality of products or services that have already been made or delivered;

Authorised Body

Means a body accredited in terms of section 5(1)(a)(ii) of the South African Qualifications Authority Act, 1995 (SAQA Act), responsible for monitoring and auditing achievements in terms of national standards or qualifications, and to which specific functions relating to the monitoring and auditing of national standards or qualifications have been assigned in terms of section 5(1)(b)(i) of the Act, and hold authorisation by the Chief Inspector in terms of the Driven Machinery Regulation 18.11

Board

Means an executive structure of an Authorised Body.

Certificated Operator

A holder of a valid Certificate of Competence and a valid carry card.

Certificate of Competence

A certificate issued by an accredited training provider and a statement of result to a person who has demonstrated competence in a specific category of equipment according to the assessment criteria of the applicable unit standard/s and the criteria of this Code of Practice.

Lifting Machine/Equipment Codes

The lifting machine/equipment codes denote the different types of lifting machine/ equipment that are covered under this Code of Practice primarily lift-trucks (also known as forklift) and cranes. The unique codes for the different machine types are identified in Appendix 6. See Appendix 6 for typical illustrations.

Management Representative

A person employed by the Accredited Training Provider to administer and control the functionality of the accredited training provider in accordance with the provisions of the Code of Practice and in line with TETA accreditation criteria.

Moderator

Means the person that is registered by the relevant authorised body in accordance with criteria established for this purpose by SAQA that ensures the assessment of the outcomes as described in the National Qualifications Framework Standards and/or qualifications, and this Code of Practice, is fair, valid and reliable.

Quality Management System

Means the combination of documented processes used to ensure that the degree of excellence specified is achieved in line with the ETQA criteria and other relevant standards

Assessor

Means the person who is registered by the Authorised Body in accordance with criteria established for the purpose to measure the achievement of specified National Qualifications Framework Standards or qualifications and the criteria of this Code of Practice.

Statement of Results

A statement of Results issued by the Authorised Body to a person who has demonstrated competence in a specific category of equipment according to the assessment criteria of the applicable unit standard/s and the criteria of this Code of Practice.

Regulations

Means regulations as published under the Occupational Health and Safety Act, Act No.85 of 1993) and shall include other relevant legislation.

Unit Standard

Means the applicable unit standard for operating lifting machine/equipment registered on the National Qualifications Framework by the South African Qualifications Authority.

3. DUTIES OF AUTHORISED BODIES

- 3.1. The Quality Assurance Standing Committee shall make recommendations to the Board of the Authorised Body for accreditation ratification.
- 3.2. The authorised body shall maintain the latest information on the accredited training provider's, and shall forward such listings on request or at least every three months to the Chief Inspector. The following information fields are to be included; registered name of provider, postal and physical address, contact name, contact numbers, and accredited codes.
- 3.3 The authorised body shall at the last working day of January of each year or as may be requested provide the following returns for the previous calendar year to the Chief Inspector:
 - a. the number of accredited providers;
 - b. the number of learner assessments;
 - c. the number of monitoring and audits of accredited providers and
 - d. the number of certificates of competence issued both new and retrained, per code of lifting machine/equipment.
- 3.4 The authorised body shall conduct periodic audits of accredited training providers to verify compliance to the ETQA criteria. Provided that audits shall be conducted at intervals not exceeding 12 months or as determined by the Authorised Body to verify compliance to the ETQA criteria.
- 3.5 The authorised body is empowered to deaccredit a training provider after a fair process for non-conformance with the accreditation criteria. The Authorised Body shall forthwith notify the Chief Inspector of any suspension or withdrawal.

4. DUTIES OF ACCREDITED TRAINING PROVIDERS

- 4.1 After accreditation, the accredited training provider shall forward a copy of the accreditation certificate/provisional accreditation letter and relevant details of the accredited provider, to the Chief Inspector for approval under the applicable regulation.
- 4.2 Accredited training providers shall hold valid accreditation issued by an authorised body, in terms of the SAQA Act, and approval from the Chief Inspector, in terms the Driven Machinery Regulation 18.11 as published under the Occupational Health and Safety Act 1993.
- 4.3 An accredited training provider's management representative shall be responsible for the implementation and maintenance of a Quality Management System (QMS) as per the accreditation criteria and maintenance of accreditation.
- 4.4 The accredited training provider must comply to the ETQA accreditation criteria and guidelines which include but are not limited to the following
 - a. Approved Quality Management System
 - b. Learning Programmes aligned to Unit Standards and submitted and approved by ETQA
 - c. Registered Assessors and Moderators in line with subject matter area and criteria

- d. The management representative's delegated duties and responsibilities, including the authorisation of all certificates of competence.
- e. The delegation of functions and scope of responsibilities for registered facilitator/s or assessor/s under the supervision and control of an accredited training provider, to maintain assurance of management's support for independent actions and decisions.
- f. The accredited training provider shall ensure that all assessments are carried out with integrity. Measures shall be implemented to ensure that the accredited training provider and its staff are free from all pressures; financial or otherwise that could influence their judgement.
- g. A clearly defined written policy and procedure for the resolution of any conflict that may arise from clients or other parties about the activities of the accredited provider.
- h. The accredited training provider shall ensure confidentiality of all information obtained in the course of its activities. Proprietary rights shall be protected.
- i. The accredited training provider shall conduct internal moderation on all aspects of its scope of accreditation plan and report to TETA external moderator to ensure effective competency declaration of learners. A procedure clarifying whom, when, what and how regarding the internal moderation process shall be conducted.
- j. Submit per electronic data all relevant national learner record database information on a quarterly basis to authorised body.

NB: All accredited training providers will need to ensure that they have aligned to the approved and updated ETQA criteria and guidelines. The latest version can be obtained from TETA ETQA.

- 5. Field of activity
- 5.1 The field of activity and extent of the services for which the accredited training provider has been accredited and approved shall be detailed in the accreditation document issued by the authorised body. An accredited training provider shall not provide training on any lifting machine/equipment code and extent of services other than those for which the provider holds accreditation and approval.
- 5.2 The accredited training provider must lead to the competent operation of the lifting machine/equipment within the specific code against the registered unit standard.
- 5.3 Where certification is provided by an accredited training provider at premises other than those inspected and approved by the authorised body, then full details of the facilities and equipment used shall be recorded in the format of the facilities check sheet as detailed in Appendix 5 must be completed and readily available on request of the ETQA.

- 6. Training system documentation
- 6.1 The accredited training provider will keep available training system documents as required by the ETQA accreditation criteria.
- 7.1 Records and retention
- 7.1 All learner records shall be maintained by the accredited training provider for a minimum period of three (3) years and the records shall be accessible during this time for inspection by the Authorised Body and Department of Labour.
- 7.2 The authorised body will similarly retain for three (3) years all its relevant records.
- 8. Training course duration
- 8.1 The accredited training provider shall ensure that every learner is granted relevant theoretical and practical training to enable the learner to attain the prescribed competency level according to the assessment criteria of the applicable unit standard. The training course duration and instruction conditions may vary according to previous certification of the learner, as indicated below:
- 8.2 Learners without prior certification applicable to a specific lifting machine/equipment code
 - a. The hours of training shall be according to the notional learner hours of the registered unit standard.
 - b. The ratio of learners to facilitator shall not exceed 4:1 for theory training; and
 - c. The ratio of learners to demonstration/practical training per machine shall also not exceed 4:1 and all operator training must be subject to direct facilitator supervision.

Notes:

- Operators without a valid certificate/carry card shall not operate the relevant lifting machine/equipment in the working or operating environment.
- Operators of immovable machines (area specific) may be trained/ assessed in the working or operating environment only under the direct and constant supervision of a facilitator/assessor and the work area is safe and safeguarded.
- Should the operator not meet the prescribed unit standard competency further training must be arranged, for the learner to achieve the particular outcome/s.
- 8.3. Operators with previous certification(recertification)
 - a. Operators previously certified under the Driven Machinery Regulations whose certificates have expired or are due to expire, shall be subject to re-certification. The re-certification training shall comprise a minimum of 4 hours theoretical instruction with special focus on safety and 1 hour practical training and assessment under a ratio of 1:1 assessor supervision.

- b. The ratio of learners to facilitator shall not exceed 12:1 for theory training; and
- c. The ratio of learners to demonstration/practical training per machine shall also not exceed 4:1 and all operator training must be subject to direct facilitator supervision.
- d. Upgrades on codes for learners / operators shall be regarded as re- certification, provided that the upgrade will be of a same type of lifting machine i.e. code F1 to code F3, code F5 to F14. C33 to C36
- e. In the event where the operator's carry card has expired for more than 90 days, the learner/operator has to undergo novice training.

Notes:

- Operators without a valid certificate shall not operate the relevant lifting machine/equipment in the working or operating environment.
- Operators of immovable machines (area specific) may be trained/ assessed in the working or operating environment only under the direct and constant supervision of a facilitator/assessor and the work area is safe and safeguarded.
- Should the operator not meet the prescribed unit standard competency further training must be arranged, for the learner to achieve the particular outcome/s.
- 9. Entrance qualification conditions
- 9.1 All learners of whatever status must be physically capable of performing without difficulty the tasks involved in operating the lifting machine/equipment for which they are to receive training or re-certification training and are at least 18 years of age.
- 9.2 Before commencing training or re-certification training every learner shall provide the accredited training provider with the following:
 - a. A declaration or certificate from the employer confirming the medical fitness of the learner to undergo the intended training;
 - b. An eye test results issued by a person trained to carry out such tests, confirming that the learner has adequate day and night vision, and depth perception (e.g. Purdue University standard vision test No. 3): Provided that a valid Professional Driver's Permit can also be accepted in lieu of the eye test results; and
 - c. Shall wear the required personal protective equipment as prescribed by the employer under the General Safety Regulation 2 of the Occupational Health and Safety Act.
- 9.3 All new entrants intended under this code will be required to hold at least a General Education and Training Certificate, Grade 7 and must be at least 18 years of age.
 - a. Additional Entrance Qualification Conditions for Mobile Jib Cranes and Tower Cranes

- i. An appropriate driver's licence for the particular vehicle;
- ii. Shall be wearing protective footwear (steel toe-capped); and
- iii. As from the final approval date of the Code of Practice, all new entrants intended under these categories shall hold a General Education and Training Certificate Grade 10 (Std 8), or National Qualifications Framework level 2 (Maths and English) or equivalent.
- iv. Conditions i and iii3 do not apply to wall / pillar mounted jib cranes
- 10. Accreditation requirements for personnel
- 10.1 Every accredited training provider shall appoint in writing a full time employee as a management representative.
- 10.2 Every accredited training provider shall appoint in writing all registered facilitators/ assessors.

10.3 Management Representative

- a. The management representative shall be empowered with the necessary authority to ensure that the provisions of the Code of Practice are implemented and maintained.
- b. The accredited provider shall within 7 days notify the authorised body in writing regarding any changes to the management representative.

10.4 Facilitator

- a. A facilitator is a person having complied with the following –
- Holding a valid certificate of competence or three to five years experience for each lifting machine / equipment code. Provided that in cases continuous training for a particular lifting machine / equipment code the re-certification criteria as an certificated operator may be relaxed / lapsed by the Authorised Body but limited to a maximum period of three (3) years;

The duration of initial training for a facilitator shall be at least the same as for a novice operator plus documented 120-hours practical experience).

Demonstrating competence for providing training as evaluated according to the relevant criteria.

- ii. Planned competence in line with education and training development qualification as registered with SAQA.
- iii. Knowledgeable of this code of practice; and
- b. Who is under the supervision and control of an accredited training provider.

11. CERTIFICATION

- 11.1 An initial certificate of competence must include the following information:

 No certificates will be issued on re-certification for the same unit standard
 - a. name and logo of the accredited provider or authorised body;
 - b. address of accredited provider;
 - c. accreditation number of provider;
 - d. certificate identification or serial number;
 - e. identification of Act and Regulation;
 - f. initials and surname of operator;
 - g. identification number of operator;
 - h. lifting machine code, code description of equipment, attachments and capacity;
 - i. registration number of Learning Material;
 - j. restrictions of operation;
 - k. registration number of facilitator and assessor;
 - I. unit standard number and credit value;
 - m. date of issue and
 - n. authorising signature.
- 11.2 A carry card will be valid for a period of up to 24 months, and must be issued upon certification or re-certification and must include the following information:
 - o. name and logo of the accredited provider or authorised body;
 - p. certificate identification or serial number;
 - q. initials and surname of operator;
 - r. identification number of operator;
 - s. lifting machine code, code description of equipment, attachments and capacity;
 - t. restrictions of operation;
 - u. unit standard number and credit value;
 - v. registration number of facilitator and assessor;
 - w. date of issue and validity period (24 months); and
 - x. authorising signature.
- 11.3 The Authorised Body will issue a "Statement of Results" to competent learners / operators
- 11.4 No person shall operate any equipment covered by this Code of Practice without a valid certificate of competence and a carry card required by the applicable regulation published under the Occupational Health and Safety Act or any other applicable Act.

APPENDIX 1: LIFTING MACHINE CERTIFICATION CODES

Forklift Codes

For illustrations of typical codes refer to Appendix 12

Code	Code Description	
No.		
F1	Counterbalanced lift truck up to rated capacity of 3000 kg	
F2	Counterbalanced lift truck up to rated capacity of 7000 kg	
F3	Counterbalanced lift truck up to rated capacity of 15000 kg	
F4	Counterbalanced lift truck above a rated capacity of 15000 kg	
F5	Reach lift truck up to rated capacity of 2500 kg	
F6	Pedestrian-controlled lift truck below rated capacity of 2000 kg	
F7	Pedestrian-controlled lift truck above rated capacity of 2000 kg	
F8	Order Picker lift truck - for first and second level racking (NA/WA)	
F9	Order Picker lift truck - for all racking levels including high-rise	
	(NA/WA)	
F10	Side Loader lift truck	
F11	Rough Terrain / Earthmoving/Agricultural Equipment with lift truck	
	attachments,	
F12	Pallet lift truck, battery-powered for propulsion (Specify Capacity)	
F13	VNA lift truck, non-elevating cab, to service all levels	
F14	VNA lift Truck, elevating cab, to service all levels	
F15	Rail mounted stacker lift truck, non-elevating cab	
F16	Rail mounted stacker lift truck, elevating cab	

- VNA = Very Narrow Aisle
- NA Narrow Aisle
- WA Wide Aisle

Attachments & Special Equipment

- A Side-shift
- B Single Pole
- C Carton or Paper Roll Clamp
- D Crane Hook
- E Push-Pull / Slip Sheet Equipment
- F Load Rotator
- G Wire Guidance System
- H Load Extender Pantograph
- I Rotating Mast (Order Picker)
- J Tilting Bucket
- K Tandem Forks
- L Container Handling
- M Lifting Cradle (Personnel Cage)
- N Tyre handler

Code Specification on Competency Certificates

Accrediting Organisations are required to annotate certificates to clearly identify the machine category, code number and description. The description only where it significantly differs from the basic code description: i.e. code F11 (Bell Three Wheeler/Front End Loader/Excavator with Fork/grab attachment)

Special Cases

In the case of additional or new attachment/s, the learner will be required to undergo retraining and assessment to include the attachment/s. Refer also to Training Course Duration.

CRANES CODES

Code	Code Description	
No.	Overhead Crana Bandont and Badia Controlled	
C30	Overhead Crane Pendant and Radio Controlled	
C31	Overhead Crane Cab Controlled	
C32	Truck mounted Crane up to the Capacity specified on the Certificate	
C33	Hydraulic Mobile Crane up to rated capacity of 50 000 kg	1
C34	Hydraulic Crane Pick up and Carry up to a rated capacity of 50 000 kg	
C35	Hydraulic Mobile Crane to the rated capacity of above 50 000 kg and as specified on the Certificate	
C36	Hydraulic Crane Pick up and Carry to the rated capacity of above 50 000 kg and as specified on the Certificate	
C37	Lattice Boom Mobile Truck Crane up to rated capacity of 50 000 kg	
C38	Lattice Boom Mobile Crawler up to rated capacity of 50 000 kg	
C39	Lattice Boom Mobile Truck Crane to the rated capacity of above 50 000 kg as specified on the Certificate	
C40	Lattice Boom Mobile Crawler Crane to the rated capacity of above 50 000 kg as specified on the Certificate	
C41	Tower Crane: Top Slewing	
C42	Tower Crane: Bottom Slewing	
C43	Hydraulic Mobile Crane up to rated capacity of 15 000 kg	
C44	Sugar Cane Crane	
C45	Ships Crane	
C46	Telescopic Boom Handler	
C47	Wharf side Crane (Rail mounted)	
C48	Reach Stacker (Telescopic Container Handler)	
C49	Straddle Carrier	
C50	Cantilever container Crane (Ship to Shore)	
C51	Scotch Derrick Crane (Ship Mounted)	
C52	Rail mounted Gantry Crane(RMG)	
C53	Mobile elevated work platform	
C54	Hoist & Winches.	
C55	Rubber Tyred Gantry Crane	
C56	Side Loader Container	
C57	Floating crane	
C58	Powered Wallmounted/Pedestal Jib crane	
C59	Wharfside Jib crane(rubber tyred)	1
C60	Side boom crane	

Note that several SAQA approved unit standards cover the above codes. Providers must ensure that they are accredited on the relevant unit standards linked to these codes.

Attachments and Special Operations

- O Fly Jib (Lattice)
- P Boom Extension (Hydraulic)
- Q Counterweight Options
- R Tandem Lifts

- S Special Categories
- T Lifting Cradle (Personnel Cage)
- U Rail Mounted
- V Steam driven
- W Spreader
- X Grab / grapple/forks

Code Specification on Competency Certificates

Accredited training providers are required to annotate certificates to clearly identify the machine category, code number and description. The description only where it significantly differs from the basic code description.

Special Cases

- 1. It is a pre-requisite that the operator of specialised equipment will be certificated in a basic category applicable to the special machine in question.
- 2. Where lifting machine/s are in use that are reasonably considered to be a "one off" type and where no experience in their use is available. The manufacturer/supplier of the lifting machine will train the operator and issue a certificate of training. This can be accomplished by sending the learner/ operator to the supplier or the supplier sending a qualified instructor to the learner/operator. In such cases full course details must be made available to the relevant authorised body and the learner / operator will be required to do a theoretical and practical assessment set by the to authorised body. The authorised body will issue a statement of results the results of the theoretical examination to the operator's employer.

APPENDIX 2: GENERAL EXPLANATORY NOTES

These form part of the provisions of the Code

This appendix contains explanatory notes, which should be taken into account when additional clarity maybe required.

- 1. Accreditation of accredited training providers will remain valid whilst no non-conformances are recorded during annual audits. If any non-conformances are recorded the accredited training provider will have 30 days of the audit date to correct and provide any explanations, which may be required.
- 2. The responsibility of the accredited training provider shall go beyond simply carrying out training and assessments but shall include applying measures to ensure that the standards of training and assessments are maintained at all times.
- 3. An accredited training provider may operate as a training organisation on a client's premises. The registered facilitator shall ensure that sufficient equipment and facilities are available at the client's premises to undertake and complete the training programme to ensure the required level of competence. In all cases a record must be kept of the facilities and equipment used at the premises for inspection during audits. Any special circumstances such as the absence of suitable equipment to perform the practical tests required should be recorded and the certificate issued may require limitation endorsements.
- 4. Copies of all assessment papers and practical test marking sheets are required to be kept for each certificate of competence issued for audit purposes.
- 5. A composite organisation involved in the direct sale of equipment and which has sufficient staff to perform accredited training provider functions shall obtain accreditation and shall be required to demonstrate the following:
 - a. That adequate safeguards are in place to isolate certification staff from those involved in the other aspects of the organisation to ensure that no pressures are brought to bare which may influence registered facilitator's and assessor's judgement;
 - b. The organisation has a clearly defined policy for the resolution of conflict that may arise;
- 6. Accredited training providers requiring registered facilitators to use alternative course material, to their own proprietary material, must be able to demonstrate to the authorised body that they are conversant with the material and able to use it effectively.
- An organisation applying for accreditation, as an accredited training provider must provide written approval for the use of the course material submitted unless it is clearly entirely of its own origination
- 8. Where conditions and/or equipment are insufficient to be able to assess an operator's performance under all types of situation then any certificate must be limited accordingly.
- 9. In the case of the client's only requirement is for the operator to load and off load road vehicles then the certificate of competence must be limited in either of the following manner:

- a. "Whilst in the employment of the Client"; or
- b. "For loading and off loading road vehicles only"

The second alternative is preferred, as this will adequately represent the operator's competency if the certificate of competence is presented to another employer.

ACCREDITED PROVIDER: CANDIDATE: DATE: LD. NUMBER: MACHINE TYPE: MACHINE MAKE: MACHINE CODE: COMPANY: CAPACITY: PRE-START CHECKS (Delete items not specific to the test machine or conditions) Personal Protective Equipment for the work environment (May include hardhals, overalls, thermal sults, goggles, earplugs as applicable) Safety Shoes/Boots Load Chart & Max Mass Load Forks/Attachments * Position of Forks Load Backrest Tyre Condition & Pressure Machine Condition Wheel Nuts Battery Terminals Overhead Guards Electrolyte Level Engine Oil Level * Hydraulic Oil Leaks Hydraulic Oil Level & Petrol/Disesie Leaks Radiator Water Level * Gas Leaks Radiator Water Level * Fan Blades Drive Belts Hoses Condition PRE-OPERATIONAL TESTS Enter & Adjust Seat Control levers/pedals Ill Front & Back Horn Lights/Indicators Total Items Unchecked * Omission to check any one of these items would constitute the learner/operator not bein yet competent of the Pre-start checks and Pre-operational test. THEORY TEST QUESTIONS (group) 1 1 5	APPENDIX 3 EXAMPLE OF A P	RACTICAL ASSESSMENT MARK SH	IEET
I.D. NUMBER:	ACCREDITED PROVIDER:		
MACHINE MAKE:	CANDIDATE:	DATE:	
COMPANY:	I.D. NUMBER:	MACHINE TYPE:	
PRE-START CHECKS (Delete items not specific to the test machine or conditions) Personal Protective Equipment for the work environment	MACHINE MAKE:	MACHINE CODE:	
Personal Protective Equipment for the work environment {May include hardhats, overalls, thermal suits, goggles, earplugs as applicable} Safety Shoes/Boots Load Chart & Max Mass Load Forks/Attachments * Position of Forks Load Backrest Tyre Condition & Pressure Machine Condition Wheel Nuts Battery Terminals Overhead Guards Electrolyte Level Engine & Transmission Leaks Engine Oil Level * Hydraulic Oil Leaks Hydraulic Oil Level & Petrol/Diesel Leaks Radiator Water Level * Petrol/Diesel Leaks Radiator Cap Water Leaks Water Pump Drivers Compartment Fan Belts Mast & Chains * Fan Blades Hydraulic Cylinders Drive Belts Hoses Condition Fuel Level PRE-OPERATIONAL TESTS Enter & Adjust Seat Gauges (before and after)* Control levers/pedals Ignition Key Raise & lower Foot Brake * Titl Front & Back Hand/Park Brake * Forward & Reverse Steering Operation * Horn Attachment controls Lights/Indicators Total Items Unchecked * Omission to check any one of these items would constitute the learner/operator not bein yet competent of the Pre-start checks and Pre-operational test. THEORY TEST QUESTIONS (group) 1	COMPANY:	CAPACITY:	
Forks/Attachments * Position of Forks Load Backrest Tyre Condition & Pressure Machine Condition Wheel Nuts Battery Terminals Overhead Guards Electrolyte Level Engine & Transmission Leaks Engine Oil Level * Hydraulic Oil Leaks Hydraulic Oil Level Brake Fluid Leaks Brake Fluid Level Petrol/Diesel Leaks Radiator Water Level * Gas Leaks Radiator Cap Water Leaks Water Pump Drivers Compartment Fan Belts Mast & Chains * Fan Blades Hydraulic Cylinders Drive Belts Hoses Condition Fuel Level PRE-OPERATIONAL TESTS Enter & Adjust Seat Gauges (before and after)* Control levers/pedals Ignition Key Raise & lower Foot Brake * Tilt Front & Back Hand/Park Brake * Forward & Reverse Steering Operation * Horn Attachment controls Lights/Indicators Total Items Unchecked * Omission to check any one of these items would constitute the learner/operator not bein yet competent of the Pre-start checks and Pre-operational test. THEORY TEST QUESTIONS (group) 1	Personal Protective Equipment fo	r the work environment	,
Forks/Attachments * Position of Forks Load Backrest Tyre Condition & Pressure Machine Condition Wheel Nuts Battery Terminals Overhead Guards Electrolyte Level Engine & Transmission Leaks Engine Oil Level * Hydraulic Oil Leaks Hydraulic Oil Level Brake Fluid Leaks Brake Fluid Level Petrol/Diesel Leaks Radiator Water Level * Gas Leaks Radiator Cap Water Leaks Water Pump Drivers Compartment Fan Belts Mast & Chains * Fan Blades Hydraulic Cylinders Drive Belts Hoses Condition Fuel Level PRE-OPERATIONAL TESTS Enter & Adjust Seat Gauges (before and after)* Control levers/pedals Ignition Key Raise & lower Foot Brake * Tilt Front & Back Hand/Park Brake * Forward & Reverse Steering Operation * Horn Attachment controls Lights/Indicators Total Items Unchecked * Omission to check any one of these items would constitute the learner/operator not bein yet competent of the Pre-start checks and Pre-operational test. THEORY TEST QUESTIONS (group) 1	Safety Shoes/Boots	Load Chart & Max Mass Load	
Tyre Condition & Pressure			
Machine Condition Battery Terminals Overhead Guards Electrolyte Level Engine & Transmission Leaks Engine Oil Level # Hydraulic Oil Leaks Brake Fluid Level Brake Fluid Leaks Brake Fluid Level # Petrol/Diesel Leaks Radiator Water Level # Gas Leaks Radiator Cap Water Leaks Water Pump Drivers Compartment Fan Belts Mast & Chains # Fan Blades Hydraulic Cylinders Drive Belts Hoses Condition Fuel Level PRE-OPERATIONAL TESTS Enter & Adjust Seat Gauges (before and after) # Control levers/pedals Ignition Key Raise & lower Foot Brake # Titl Front & Back Hand/Park Brake # Forward & Reverse Steering Operation # Horn Attachment controls Lights/Indicators Total Items Unchecked # Omission to check any one of these items would constitute the learner/operator not bein yet competent of the Pre-start checks and Pre-operational test. THEORY TEST QUESTIONS (group) 1			
Battery Terminals Coverhead Guards Electrolyte Level Engine & Transmission Leaks Engine Oil Level * Hydraulic Oil Leaks Hydraulic Oil Level Brake Fluid Leaks Brake Fluid Level* Petrol/Diesel Leaks Radiator Water Level * Gas Leaks Radiator Cap Water Leaks Water Pump Drivers Compartment Fan Belts Mast & Chains * Fan Blades Hydraulic Cylinders Drive Belts Hoses Condition PRE-OPERATIONAL TESTS Enter & Adjust Seat Gauges (before and after)* Control levers/pedals Ignition Key Raise & lower Foot Brake* Tilt Front & Back Hand/Park Brake * Forward & Reverse Steering Operation* Horn Attachment controls Lights/Indicators Total Items Unchecked * Omission to check any one of these items would constitute the learner/operator not bein yet competent of the Pre-start checks and Pre-operational test. THEORY TEST QUESTIONS (group) 1 4 2 5			
Electrolyte Level			
Engine Oil Level # Hydraulic Oil Leaks Hydraulic Oil Level Brake Fluid Leaks Brake Fluid Level* Petrol/Diesel Leaks Radiator Water Level # Gas Leaks Radiator Cap Water Leaks Water Pump Drivers Compartment Fan Belts Mast & Chains # Fan Blades Hydraulic Cylinders Drive Belts Hoses Condition PRE-OPERATIONAL TESTS Enter & Adjust Seat Gauges (before and after)* Control levers/pedals Ignition Key Raise & lower Foot Brake* Tilt Front & Back Hand/Park Brake* Forward & Reverse Steering Operation* Horn Attachment controls Lights/Indicators Total Items Unchecked * Omission to check any one of these items would constitute the learner/operator not bein yet competent of the Pre-start checks and Pre-operational test. THEORY TEST QUESTIONS (group) 1 4 2 5			
Hydraulic Oil Level Brake Fluid Leaks Brake Fluid Level Petrol/Diesel Leaks Radiator Water Level Gas Leaks Radiator Cap Water Leaks Water Pump Drivers Compartment Fan Belts Mast & Chains * Fan Blades Hydraulic Cylinders Drive Belts Hoses Condition PRE-OPERATIONAL TESTS Enter & Adjust Seat Gauges (before and after)* Control levers/pedals Ignition Key Raise & lower Foot Brake* Tilt Front & Back Hand/Park Brake* Forward & Reverse Steering Operation* Horn Attachment controls Lights/Indicators Total Items Unchecked * Omission to check any one of these items would constitute the learner/operator not bein yet competent of the Pre-start checks and Pre-operational test. THEORY TEST QUESTIONS (group) 1 4 2 5			
Brake Fluid Level * Petrol/Diesel Leaks Radiator Water Level * Gas Leaks Radiator Cap Water Leaks Water Pump Drivers Compartment Fan Belts Mast & Chains * Fan Blades Hydraulic Cylinders Drive Belts Hoses Condition Fuel Level PRE-OPERATIONAL TESTS Enter & Adjust Seat Gauges (before and after)* Control levers/pedals Ignition Key Raise & lower Foot Brake* Tilt Front & Back Hand/Park Brake* Forward & Reverse Steering Operation* Horn Attachment controls Lights/Indicators Total Items Unchecked * Omission to check any one of these items would constitute the learner/operator not bein yet competent of the Pre-start checks and Pre-operational test. THEORY TEST QUESTIONS (group) 1 4 2 5			
Radiator Water Level * Gas Leaks Radiator Cap Water Leaks Water Pump Drivers Compartment Fan Belts Mast & Chains * Fan Blades Hydraulic Cylinders Drive Belts Hoses Condition PRE-OPERATIONAL TESTS Enter & Adjust Seat Gauges (before and after)* Control levers/pedals Ignition Key Raise & lower Foot Brake* Tilt Front & Back Hand/Park Brake* Forward & Reverse Steering Operation* Horn Attachment controls Lights/Indicators Total Items Unchecked * Omission to check any one of these items would constitute the learner/operator not bein yet competent of the Pre-start checks and Pre-operational test. THEORY TEST QUESTIONS (group) 1 4 5			
Radiator Cap			
Water Pump	VI		
Fan Belts			
Drive Belts Fuel Level PRE-OPERATIONAL TESTS Enter & Adjust Seat			
Drive Belts	Fan Blades	Hydraulic Cylinders	
PRE-OPERATIONAL TESTS Enter & Adjust Seat	Drive Belts		
Enter & Adjust Seat	Fuel Level		
Control levers/pedals Raise & lower Foot Brake* Tilt Front & Back Hand/Park Brake* Forward & Reverse Horn Attachment controls Lights/Indicators Total Items Unchecked * Omission to check any one of these items would constitute the learner/operator not being yet competent of the Pre-start checks and Pre-operational test. THEORY TEST QUESTIONS (group) 1 4 2 5	PRE-OPERATIONAL TESTS		
Raise & lower Foot Brake* Tilt Front & Back Hand/Park Brake* Forward & Reverse Steering Operation* Horn Attachment controls Lights/Indicators * Omission to check any one of these items would constitute the learner/operator not being yet competent of the Pre-start checks and Pre-operational test. THEORY TEST QUESTIONS (group) 1 4 2 5	Enter & Adjust Seat	Gauges (before and after)*	
Tilt Front & Back	Control levers/pedals		
Forward & Reverse Steering Operation* Horn Attachment controls Lights/Indicators Total Items Unchecked * Omission to check any one of these items would constitute the learner/operator not being yet competent of the Pre-start checks and Pre-operational test. THEORY TEST QUESTIONS (group) 1		Foot Brake*	
Horn Lights/Indicators Attachment controls Total Items Unchecked * Omission to check any one of these items would constitute the learner/operator not being yet competent of the Pre-start checks and Pre-operational test. THEORY TEST QUESTIONS (group) 1	Tilt Front & Back	Hand/Park Brake ∗	
Total Items Unchecked * Omission to check any one of these items would constitute the learner/operator not being yet competent of the Pre-start checks and Pre-operational test. THEORY TEST QUESTIONS (group) 1	Forward & Reverse		
Total Items Unchecked * Omission to check any one of these items would constitute the learner/operator not being yet competent of the Pre-start checks and Pre-operational test. THEORY TEST QUESTIONS (group) 1		Attachment controls	
* Omission to check any one of these items would constitute the learner/operator not being yet competent of the Pre-start checks and Pre-operational test. THEORY TEST QUESTIONS (group) 1	Lights/Indicators		
	* Omission to check any one yet competent of the Pre-start che THEORY TEST QUESTIONS (gr	e of these items would constitute the le ecks and Pre-operational test. roup)	arner/operator not being

Penalties Total items unchecked from Pre-start and *	Operational Asse	essment:: x 2 =
* Maximum 20 penalties		
1 TOTAL PRE-START AND PRE-OPERA	TIONAL PENAI	LTIES
PRACTICAL OPERATING ASSESSMENT (Delete items not specific to the test machine)		
Penalties		
Forks Bind on Entry/Withdrawal	=	: x 5 =
Forks not central under Load		x 5 =
Load not at Heel of Forks	=	<u>: x</u> 5 =
Stack/De-stack with Mast Tilted	=	: x 5 =
		: x 5 =
		: x 5 =
Fails to Place in Neutral	=	: x 5 =
		: x 5 =
Fails to Position Forks for Travel	=	: x 5 =
Places Body Outside Cabin	=	: x 5 =
		: x 10 =
Fails to Look in Direction of Travel		: X 5 =
Selects Wrong Control/Direction Shunts to Stack / Un-stack		: x 10 =
Shunts to Stack / Un-stack		: x 1 =
Shunts to negotiate Chicane Fails to Release Park/Handbrake		X
Fails to hold steering wheel during travel		🛪 5 =
	=	: x 10 =
Accelerates erratically		: x 1 =
		: x 3 =
Uses Controls roughly		: x 5 =
Hands on Controls	=	: x 5 =
CLOSE DOWN CHECKS (PARK)		
Fails to Place in Neutral	=	_: x 2 =
·		: x 2 =
		: x 2 =
		: x 2 =
		: x 2 =
		: x 2 =
		: x 2 =
2 TOTAL OPERATING AND CLOSE DO	WN PENALTIES	
TIME PENALTIES		
The assessor is to complete the course to add 50% to establish the maximum time to assessment.		
	Minutes	Seconds
Duration of operating assessment	Minutes_	Seconds

3 TIME PENALTIES (6 penalties for every 60	seconds above the maximum)
Summary of Penalties 1 PRE-START AND PRE-OPERATIONAL 2 OPERATING AND CLOSE DOWN 3 TIME	
TOTAL PENALTIES	
Note A maximum of 50% of the total scored penalty penalty penalty of operational assessment time (driving	
RESULT: COMPETENT NOT Y	ET COMPETENT
Assessor: Regist	ration No:
Signature:	Date:
I the undersigned acknowledge that the process the outcome of the assessment.	s and results were explained to me and I accept
Signature/Mark of Learner:	


APPENDIX 4: MANAGERIAL RESPONSIBILITIES

- 1. The person legally responsible for ensuring that the provisions of the Occupational Health and Safety Act and Regulations of 1993 are implemented on behalf of the employer is the Chief Executive Officer (C.E.O.).
- 2. In the case of a company without a board of directors or a closed corporation, the Owner will be the C.E.O.
- 3. In the case of a State department, the C.E.O. is the Director-General, not the Minister. [Section 16 of the OHS Act, 1993].
- 4. It is therefore incumbent upon the C.E.O. that proper information, instructions, training and supervision, as far as practicable are provided for the health and safety of employees. [Section 8 (e) of the OHS Act, 1993].
- 5. The necessary enforcement measures to assure the health and safety of employees are effected through a chain of command structure.
- 6. All lifting machine operators must be informed about what they are allowed to do. [Sections 8 (j) and Section 37(1)(b)].
- 7. The C.E.O. must ensure that a health and safety management system is in place to give effect to the provisions of the Act and regulations.
- 8. Anyone delegated by the C.E.O. to perform certain duties regarding information, instructions, training and supervision for employees, through the management chain of command structure and who omits to do so is contravening the Act and regulations and may be prosecuted.

APPENDIX 5: ACCREDITED TRAINING PROVIDERS FACILITIES RETURN

FΔ	CILITIES CHECK SHEET	Appendix 8
		ete this document, to record and describe any
		at has not been inspected and approved by the
acc	reditation issuing authorised body ie clie	
	Question	Remarks
1	Full physical address details of	
	the premises, including name of	
	organisation, street address,	
	suburb/industrial area, city/ town	
	and the location of the practical	
	training/test route area at	
	premises	
2	Lifting machine code/s and	
_	description/s for which training is	
	offered at the premises	
3	Description of equipment used	
	and identification number of	
	equipment	
	, .	
4	The lifting machine capacity or	
4		
	rating	
5	Description of any attachments	
	fitted to the lifting machine	
6	A general description of the	
	duration training, re-certification	
	done and test route used at the	
	premises	
	promises	
7	Describe any limitations to the	
•	training and test route that may	
	deviate from the standard routes	
	set out in the code of practice for	
0	a specific lifting machine code.	
8	Describe any inherent dangers	
	prevalent in the use of the lifting	
	machine at the premises.	
	0: 1 (0)	0:
	Signature of Client	Signature of facilitator
	Signature of Chefit	Signature of facilitator

APPENDIX 6: ILLUSTRATIONS OF LIFTING MACHINE CODES CODE DESCRIPTION




CODE F1

Counterbalanced Lift Truck
Up to rated capacity of 3000 kg



CODE F2

Counterbalanced Lift Truck
Up to rated capacity of 7000 kg



CODE F3

Counterbalanced Lift Truck
Up to rated capacity of 15000 kg



CODE F4

Counterbalanced Lift Truck
Above rated capacity
of 15000kgs




CODE F5

Reach Lift Truck
Up to Rated Capacity of 2500 kg




CODE F6

Pedestrian-Controlled Lift Truck Below rated capacity of 2000 kg



CODE F7

Pedestrian-Controlled Lift Truck Above rated capacity of 2000 kg



CODE F8

Order Picker Lift Truck
For First and Second Level
Racking (NA/WA)



CODE F9

Order Picker Lift Truck
For All Racking Levels Including
High-Rise (NA/WA)



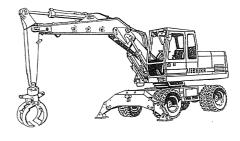
CODE F10

Side Loader Lift Truck
Capacity as Specified
on the Certificate



CODE F11

Rough Terrain/Eartmoving/ Agriculture Equipment with Lift Truck Attachments




CODE F11

Rough Terrain/Eartmoving/ Agriculture Equipment with Lift Truck Attachments




CODE F12
Pallet Lift Truck Battery Operated



CODE F13

VNA Lift Truck Non-Elevating Cab

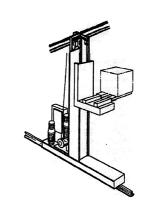
Service all levels



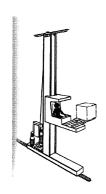
CODE F14

VNA Lift Truck Elevating Cab

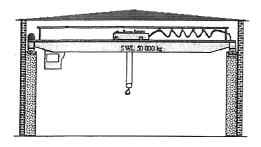
Service all levels



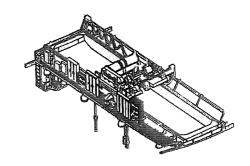
CODE F15
Railmounted Stacker Lift Truck
Non-elevating cab



CODE F16
Railmounted Stacker Lift Truck
Elevating cab



CODE C30
Overhead Crane Pendant and
Radio Controlled



CODE C31
Overhead Crane Cab Controlled



CODE C32

Truck mounted Crane up to the capacity stated on the certificate




CODE C33
Hydraulic Mobile Crane Up to
50 000 kg capacity



CODE C34

Hydraulic Crane Pickup and Carry up
to 50 000 kg capacity



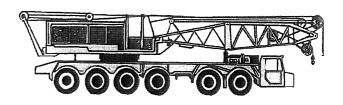
CODE C35

Hydraulic Mobile Crane above
50 000 kg capacity



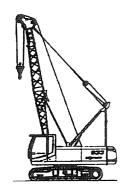
CODE C36

Hydraulic Crane Pickup and Carry above 50 000 kg capacity



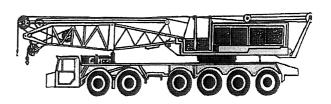
CODE C37

Lattice Boom Mobile Truck Crane up to 50 000 kg capacity



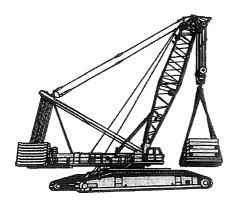
CODE C38

Lattice Boom Mobile Crawler Crane up to 50 000 kg capacity



CODE C39

Lattice Boom Mobile Truck Crane above 50 000 kg capacity as stated on the certificate



CODE C40

Lattice Boom Mobile Crawler Crane above 50 000 kg capacity as stated on the certificate

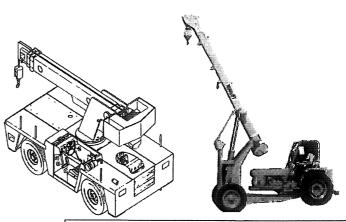


CODE C41
Tower Crane : Top Slewing




CODE C42

Tower Crane: Bottom Slewing



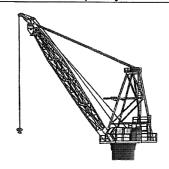
CODE C43

Mobile Hydraulic Crane up to 15000kg Capacity



CODE C44

Sugar Cane Crane




CODE C45

Ships Crane



CODE C46


Telescopic Boom Handler



CODE C47

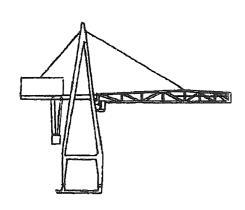
Wharf Side Crane: (Railmounted)

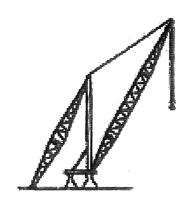


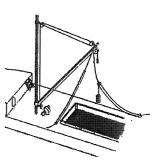


CODE C48
Reach Stacker

CODE C49 Straddle Carrier










CODE C50
Cantilever Container Crane

CODE C51
Scotch Derrick Crane (Ship mounted)



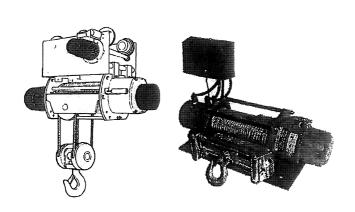





	CODE	C52
Rail	Mounted G	antry Crane

CODE C53

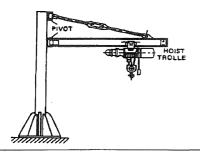
Mobile Elevated Work Platforms



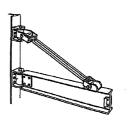


CODE C54 Hoist, & Winches


CODE C55
Rubber Tyred Gantry Crane



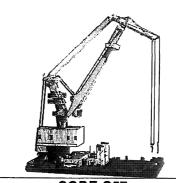
CODE C54
Pillar Mounted Jib Crane



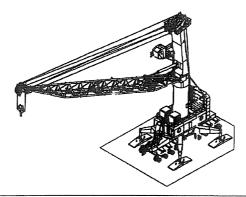
CODE C58
Wall Mounted Jib Crane

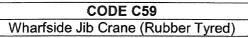


CODE C56
Side Loader Container



CODE C57
Floating Crane

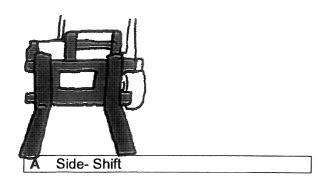






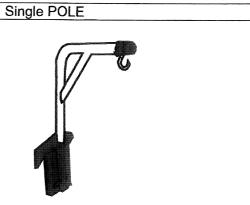
CODE	C60
Side Boon	n Crane

LIFT TRUCK ATTACHMENTS






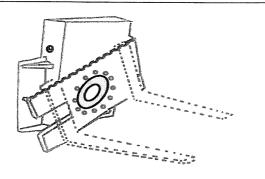
SCHOOL



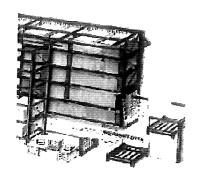
C Carton or Paper Roll Clamp



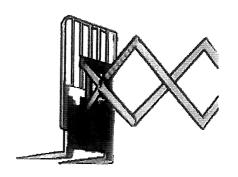
D Crane Hook



E Push Pull Slipsheet Equipment

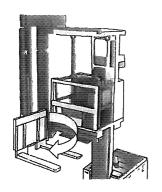


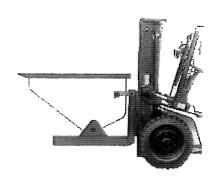
F Load Rotator



G Wire Guidance System


H Load Extender Pantograph

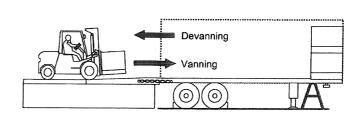




Rotating Mast

Tilting Bucket

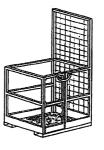




K Tandem Forks

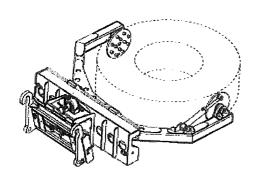
Container Vanning and Devanning





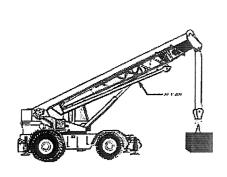
Container Handling

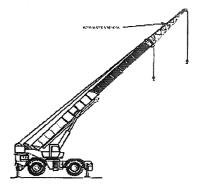
M Lifting Cradle (Personnel Cage)



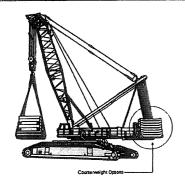
N Earthmoving Tyre Handling

ATTACHMENTS AND SPECIAL OPERATIONS (CRANES)

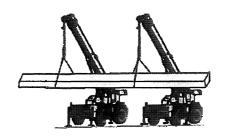





O Fly-jib (Lattice)



P Boom Extension (Hydraulic)



Q Counterweight Options



R Tandem Lifts




S Special Categories

T Lifting Craddle (Personnel Cage)








U Rail Mounted Crane

V Steam Driven Crane





W Container Spreader



X Grable / grapple














Printed by and obtainable from the Government Printer, Bosman Street, Private Bag X85, Pretoria, 0001 Publications: Tel: (012) 748 6052, 748 6053, 748 6058 Advertisements: Tel: (012) 748 6205, 748 6208, 748 6209, 748 6210, 748 6211 Subscriptions: Tel: (012) 748 6054, 748 6055, 748 6057

Gedruk deur en verkrygbaar by die Staatsdrukker, Bosmanstraat, Privaatsak X85, Pretoria, 0001 Publikasies: Tel: (012) 748 6052, 748 6053, 748 6058 Advertensies: Tel: (012) 748 6205, 748 6208, 748 6209, 748 6210, 748 6211 Subskripsies: Tel: (012) 748 6054, 748 6055, 748 6057